HYUNDAI SEASALL L13-SERIES 500ps [368kW] per ISO 3046



12.7 Liter Heavy Duty Commercial Engine

The Electronic Unit Injection system delivers 500ps and 232kg·m of torque from the 12.7 liter in-line 6 cylinder engine.

The robustly-designed unit was specifically conceived as a heavy duty engine with the ability to serve the professional and commercial markets. It has stable performance at high load and responds well to sudden load changes.

Excellent power and torque in a wide rpm range proves Hyundai SeesAll's diesel development capabilities are world-class and beats the performance of competition's comparable models. Economy is assured by the state-of-the-art fuel management system featuring electronic unit injectors (EUI).

Technical Descriptions

Engine

- 6 cylinder in-line, 24-valve OHC
- Cast iron cylinder block and cylinder head
- Gallery oil-cooled long lasting mono steel pistons
- Integrated water jacket
- Single serpentine belt system
- Drive belt auto-tensioner

Engine Mounting

• Adjustable engine mounts (Optional)

Lubrication System

- Gear-driven engine oil pump
- Closed system with forced feeding
- Integrated oil—cooler in cylinder block
- · Easily exchangeable oil filter cartridge
- Eco type oil filter

Scope of Supply

- Washable auxiliary cyclone oil filter
- Electric oil extraction pump

Fuel System

- Electronic Unit Injector (EUI)
- Gear-driven fuel pump
- Electronically controlled injection timing
- Fine fuel filter and water separator
- High pressure six-hole injector nozzles

Electrical System

- 24 volt 90A alternator
- Auxiliary engine stop button
- Air heating system for a trouble-free cold start
- NMEA2000 Converter (Optional)
- 2 Pole system (Optional)

Cooling System

- Gear-driven seawater pump
- Seawater-cooled intercooler, heat exchanger
- Auxiliary connector for cabin heating
- · Corrosion resistant material for seawater circuit
- · Easily accessible rear mounted sea-water pump

Exhaust System

- Coolant cooled exhaust manifold
- Cast iron exhaust pipe
- WGT (Waste Gate Turbocharger)

Instrument Box Assembly



- Engine self-protection and diagnosis
- Displays CAN information
- Displays engine diagnostic error codes
- Audible alarm and control lamps
- Idle & PTO rpm adjustable switch

Air Inlet system

- Reusable air filter
- Intake Extension Kit (Optional)

Emissions

- US EPA Tier-III
- IMO Tier-II (EIAPP)
- CCNR II

RATINGS ОМ IBA² Seasl ink*** BC** DFP TWO-POLE* IFK** NMFA 2000 C SWP SSS L500 S1 0 0 0 0 0 • • • . IBA=INSTRUMENT BOX ASSEMBLY (WITH EOI) OM=OPERATION MANUAL BC=BELT COVER DEP=DRY EXHAUSTED PIPE SWP=SEA WATER PUMP IEK=INTAKE EXTENSION KIT** C=CONVERTER SSS=SAFETY STOP SWITCH 1. RATINGS S3 LIGHT DUTY COMMERCIAL MEDIUM DUTY COMMERCIAL S1 HEAVY DUTY COMMERCIAL O: Option : Standard : N/A 2. INSTRUMENT BOX ASSEMBLY includes P = Propeller Shaft J = Water Jet S = Sterndrive EOI BOX, RPM GAUGE and WIRING HARNESS G = For Generator Pr = Prime Power Sb=Stand-by

* Factory-installed option, ** Standard or optional depending on market. *** Supply schedule may differ. To find out more about configurations and accessories available, please contact your nearest Hyundai SeasAll dealer.

🝠 HYUNDAI SEASALL

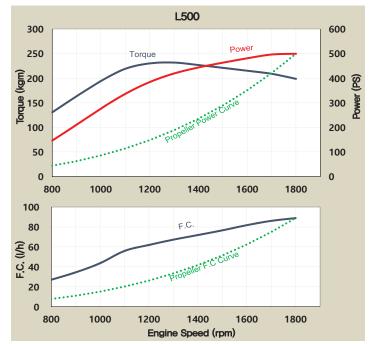




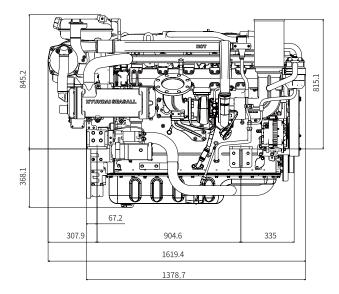
Specifications

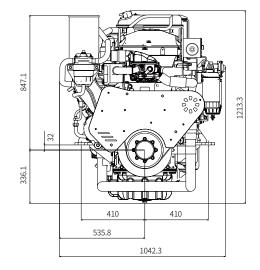
Engine Type	L500
Propulsion system	Shaftdrive & Waterjet
Engine Duty Rating	Heavy Duty (S1)
Configuration	4-Stroke, 24-Valve OHC WGT with Intercooler, Fresh Water Cooling
Output [ps (kW)]	500 (368)
Rated rpm	1,800
Cylinders	In-line 6
Displacement [cc]	12,736
Bore X Stroke [mm]	130 X 160
Compression Ratio	16:1
Max. Torque @ rpm	232.0kg·m @1,200rpm
Injection System	Electronic Unit Injector (EUI)
Alternator	24V-90A
Engine Diagnostics	YES
Max Fuel Consump.[l/h]	89.2
Dry Weight [kg]	1,310
Flywheel	SAE 14
Flywheel Housing	SAE 1

Performance Curves



Dimensions (mm)





💋 HYUNDAI SEASALL

124 Jeongoksandan-ro, Seosin-myeon, Hwaseong-si, Gyeonggi-do 18554, Korea / Tel : +82-70-8620-8032 seasall.info@hyundai-seasall.com / Issued September 2019. Copyright © Hyundai SeasAll Co., Ltd. All Rights Reserved.